How to update products in your shopping cart?

Together to learn, play, create!

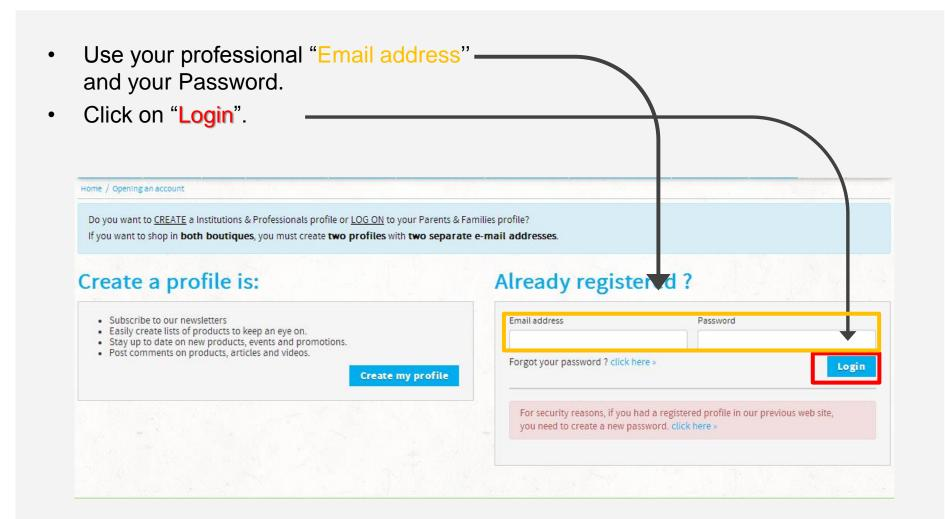


- 1. Login.
- 2. Click on "My Cart".
- 3. Update quantities or remove products

1. Login.

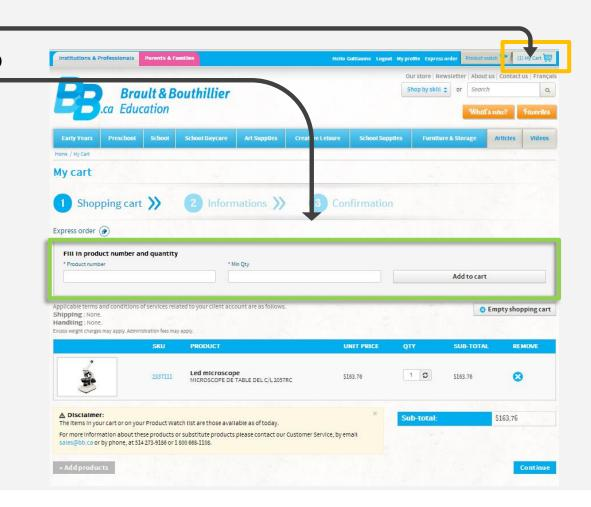
Click on the link below:

https://bb.ca/en/opening-an-account/



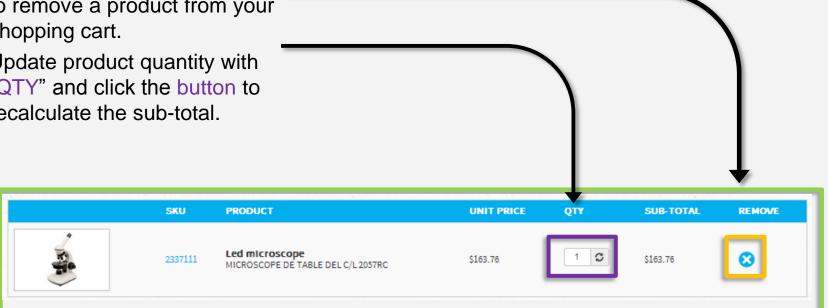
2. Click on "My Cart".

- Click on "My Cart".
- Pay particular attention to the area inside the green frame.




3. Update quantities or remove products from your shopping cart.

- Click on the "Remove" button to remove a product from your shopping cart.
- Update product quantity with "QTY" and click the button to recalculate the sub-total.



You have just updated your shopping cart.

Thank you!



Boutique open daily For the schedule, visit our website → www.bb.ca

700, avenue Beaumont Montreal (Quebec) H3N 1V5 514 273-9186 / 1 800 361-0378



